

# CONTROL YOUR CURTAINS & BLINDS.

Retrotouch Crystal Wi-Fi Shutter Switches are available in four different colours and have backlit LED indicators built-in so you can easily locate your switches at night. Whether your refurbishing or renovating, make your home smarter and up-to-date with our touch-sensitive shutter switches.

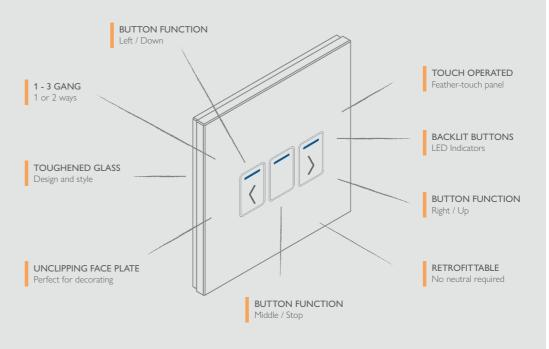




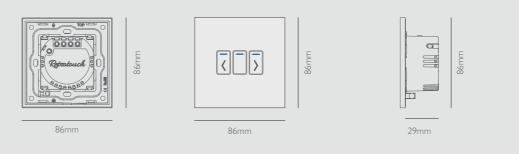


#### SPECIFICATIONS / FEATURES

Our Crystal Shutter switches control blinds and shutters and have a stunning LED indicator to bring your home up to date. These screwless covers are easy to install and fit a 35mm back box.



## TOUCH AND APP CONTROL.



#### Features

### Sophisticated glass finish

Feather-touch panel with only the slightest of touches needed to turn on and off

#### Backlit LED indicators

The indicators glow blue when off and red when on for locating your switches in the dark

#### Fits 35mm back box

Offers quick and easy installation

#### Screwless fronts

The screws are hidden giving your switch a seamless design

#### Ultra-thin 4mm glass panel

Works with

# What's in the box

Back plate with Module

Glass front plate in Black, White, Grey & Brass finish

2 screws for back box fixing

Instruction manual

## **Specifications**

Voltage: 110 ~ 240V ~ 50/60HZ

Working Temperature: 0oC ~ 40oC Relative

Humidity: 10% - 93%

Energy Consumption: <0.02W

Measurement:  $86 \times 86 \times 29$ mm

Backbox depth: 35mm

Power Supply: 100 - 240V AC 50/60HZ

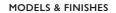
Load Power: 3 - 800W/G (2000W Max)

\*Not all LED bulbs are compatible and depends

#### Certifications

2-year warranty

CE & RoHS certified



WHITE ONE GANG

TOUCH

PG

TOUCH

PG

BL

PG TOUCH

GREY

TOUCH

PG

BRASS

1G: 01490

ONE GANG

ONE GANG

1G: 01492

ONE GANG

1G: 01493

Scan the QR code to view our new Touch Switch product page.



